Expanding Pakistan's Exports through the Generalized System of Preferences (GSP)



Presentation Summary

Overview of the U.S. GSP Program

Pakistan's GSP exports to the U.S.

How to increase Pakistan's use of duty-free opportunities

GSP Program

- Enhanced access to U.S. market
- Expanded choices for U.S. industries & consumers
- Provides duty-free treatment for about 3,500 products from Pakistan and 126 other countries
- \$19.9 billion in total U.S. GSP imports (2012)
- GSP program authorized through July 2013



GSP Program: Eligible Products

Eligible

- Many manufactured items & inputs
- Jewelry
- Many agricultural products
- Chemicals
- Minerals
- Marble
- Carpets

Ineligible

- Most textiles & apparel
- Watches
- Footwear
- Handbags
- Luggage
- Some gloves & leather goods











How many products are eligible for GSP duty-free treatment?

Dutiable imports, 1,868, 17%

MFN duty-free products, 3,868, 36%

GSP-eligible imports (LDCs), 1,464, 14%

GSP-eligible imports (all), 3,511, 33%

U.S. and Pakistan Trade in 2012

U.S. imports from Pakistan: \$3.6 billion

GSP imports: \$195 million (5% of total imports)

Overall GSP utilization rate: 81%

Pakistan's Top GSP Exports in 2012

HTS chapter & description	GSP tariff advantage	Total GSP Value
71 – Gemstones, precious metals, & jewelry	Up to 11%	\$32.4 m
39 – Plastics in primary forms & semi-finished & finished products	Up to 6.5%	\$29.8 m
17 - Sugars & sugar confectionery	Up to 5.6%	\$21.1 m
82 - Tools & cutlery made of base metals	Up to 19%	\$19.7 m
63 – Textile articles, used textiles, & rags	Up to 5.8%	\$13.1 m
42 – Leather goods	Up to 5.5%	\$10.1 m

How to Qualify for Duty-Free Treatment under GSP

- Must be a GSP-eligible product
 - Must be a product or growth of Pakistan or of SAARC
 - If using non-Pakistani or non-SAARC inputs, local content & processing must be ≥ 35% of the value
 - Must import directly into the U.S. w/o entering commerce of another country
 - Benefit must be claimed by importer
- Keep production/accounting records to assist importer to verify GSP claim

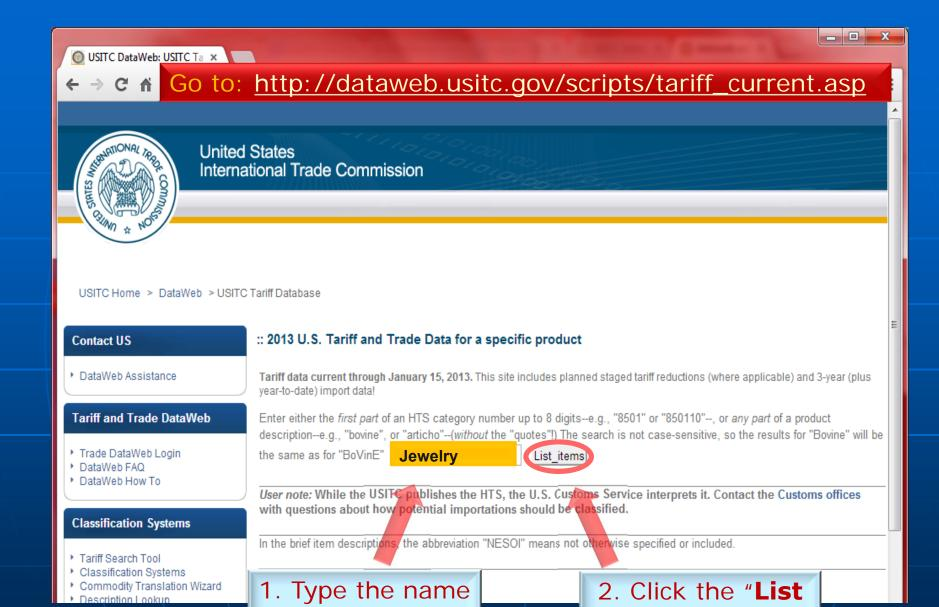
Is my product eligible for dutyfree treatment under GSP?

The easiest way to find out is to go to:

http://dataweb.usitc.gov/scripts/tariff_current.asp

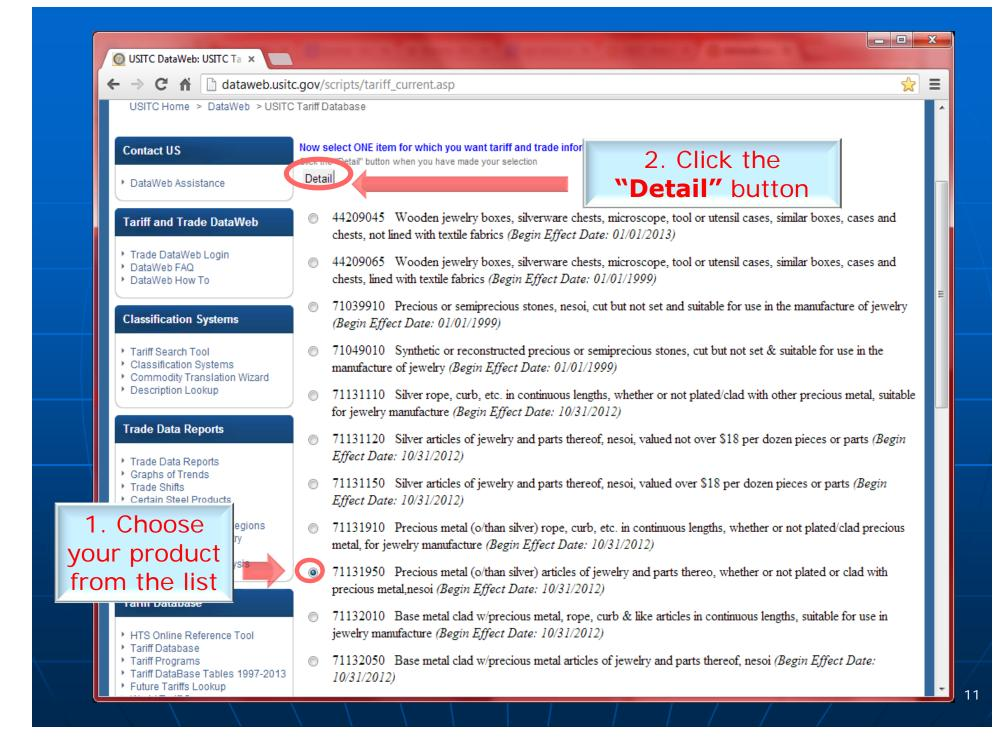
List of GSP-eligible products at:

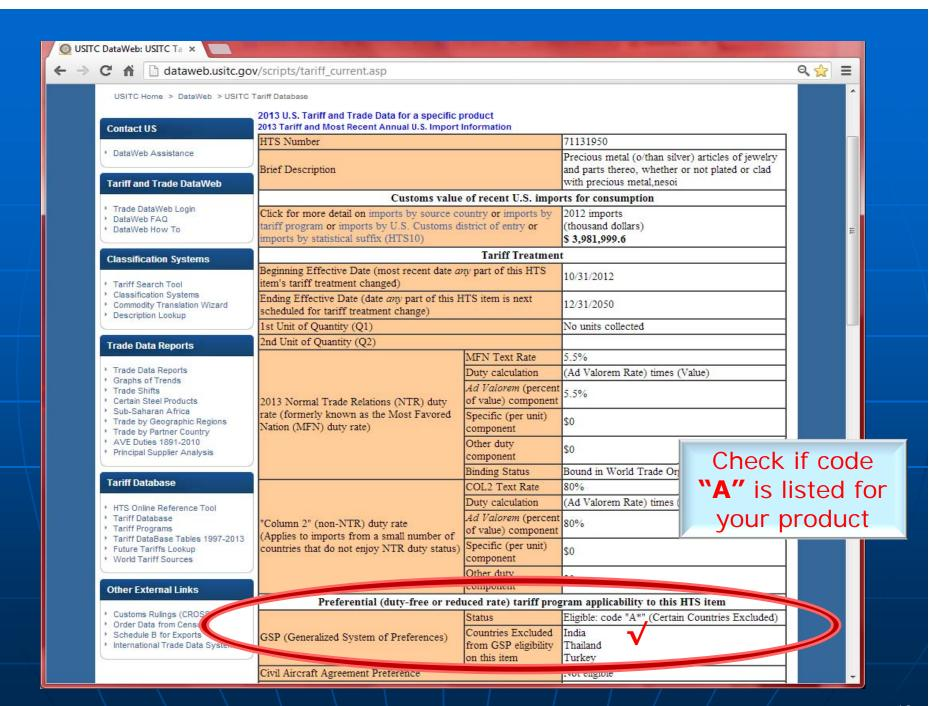
• http://www.ustr.gov/trade-topics/trade-development/preference-programs/generalized-system-preferences-gsp/gsp-program-i-0

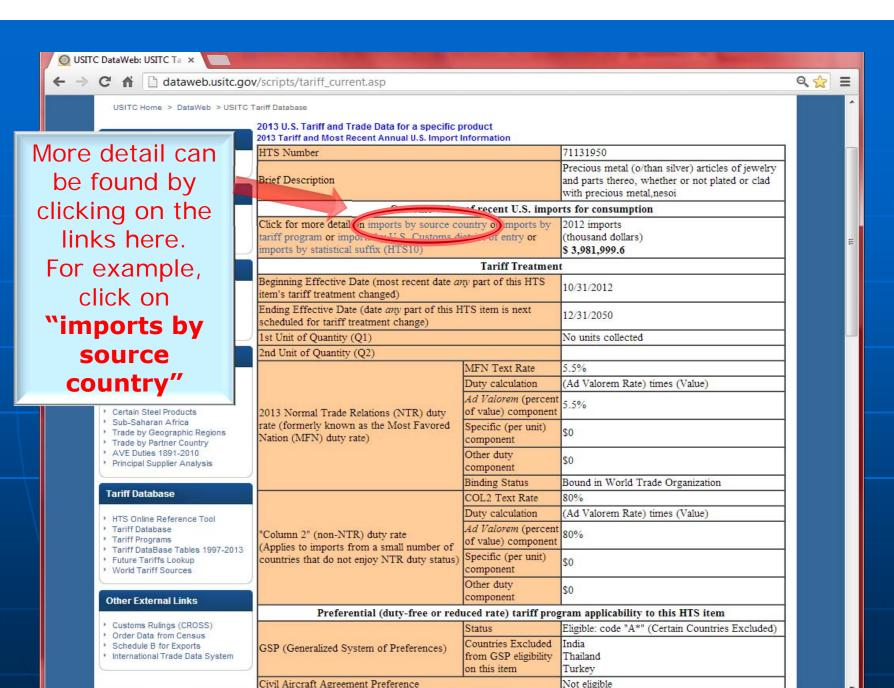


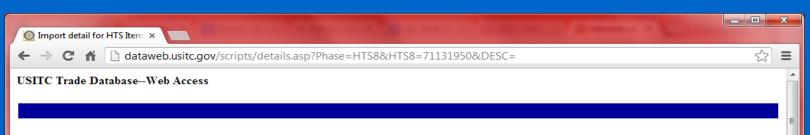
of your product

items" button









US imports for consumption at Customs value for HTS8 71131950:

by sources, in descending value of 2012 imports

	2010	2011	2012 20				
Source			Percent January	-January	Percent change YTD2012- YTD2013		
	thousand dollars			of totalthousand		d dollars	
All sources	\$ 3,553,324.4	\$ 4,148,654.0	\$ 3,981,999.6	100.0%	\$ 263,190.4	\$ 298,104.8	13.3%
India	\$ 1,000,906.6	\$ 1,044,282.6	\$ 1,028,776.9	25.8%	\$ 71,369.3	\$ 75,255.4	5.4%
China	\$ 514,015.7	\$ 653,596.1	\$ 670,069.2	16.8%	\$ 42,974.6	\$ 54,437.4	26.7%
France	\$ 200,462.8	\$ 279,905.1	\$ 370,696.6	9.3%	\$ 26,935.4	\$ 29,328.2	8.9%
Hong Kong	\$ 246,997.0	\$ 297,692.2	\$ 317,584.2	8.0%	\$ 16,466.3	\$ 20,078.8	21.9%
Italy	\$ 218,612.6	\$ 252,547.4	\$ 248,700.0	6.2%	\$ 16,005.0	\$ 11,756.2	-26.5%
Thailand	\$ 279,218.5	\$ 324,122.5	\$ 240,063.6	6.0%	\$ 18,008.5	\$ 15,682.6	-12.9%
Mexico	\$ 222,005.0	\$ 226,019.6	\$ 225,033.8	5.7%	\$ 10,612.4	\$ 17,436.7	64.3%
Oman	\$ 45,330.7	\$ 122,167.9	\$ 129,061.1	3.2%	\$ 9,436.0	\$ 14,412.5	52.7%
Dominican Republic	\$ 141,280.4	\$ 160,672.5	\$ 119,948.7	3.0%	\$ 5,983.6	\$ 7,209.0	20.5%
Switzerland	\$ 144,630.3	\$ 287,356.8	\$ 93,827.9	2.4%	\$ 4,931.9	\$ 6,976.3	41.5%
Canada	\$ 79,964.5	\$ 69,070.4	\$ 71,898.7	1.8%	\$ 5,795.6	\$ 3,189.4	-45.0%
Spain	\$ 28,725.3	\$ 44,226.1	\$ 59,375.5	1.5%	\$ 4,767.5	\$ 5,203.5	9.1%
Israel	\$ 52,424.2	\$ 56,528.0	\$ 51,726.5	1.3%	\$ 3,661.9	\$ 6,441.0	75.9%
Indonesia	\$ 50,935.1	\$ 35,989.1	\$ 42,945.6	1.1%	\$ 2,612.8	\$ 4,588.7	75.6%
United Kingdom	\$ 25,027.4	\$ 29,504.3	\$ 30,855.3	0.8%	\$ 1,729.9	\$ 1,677.6	-3.0%
Tuelco	\$ 35,498.7	\$ 32,357.1	\$ 28,891.4	0.7%	\$ 2,628.0	\$ 1,960.7	
Pakistan	\$ 34,299.4	\$ 7,488.2	\$ 28,354.7	0.7%	\$ 1,040.3	\$ 2,438.5	134.4%
Singapore	*****	0.40.576.0	¢ 27 075 2	0.70%	\$ 2 022 5	0.1164.2	42.0%

How to Increase Duty-Free Imports into the U.S.

- Use GSP as a marketing tool
 - Ensure that GSP treatment is claimed
 - Identify GSP-eligible products that Pakistan is exporting to other markets
 - Consider products with a GSP advantage

GSP-Eligible Imports Underutilized in 2012

Product	MFN Tariff	Total Imports	GSP Utilization Rate
Leather sports gloves, mittens, and mitts (HTS 4203.21.80)	4.9%	\$ 10.4 m	62%
Certain non-cotton pillows, cushions and similar furnishings (HTS 9404.90.20)	6%	\$ 2.3m	16 %
Certain athletic articles and equipment and parts thereof (HTS 9506.91.00)	4.6%	\$2.1 m	63%
Miscellaneous iron or steel articles (HTS 7326.90.85)	2.9%	\$1.2 m	89%
Certain cotton fabrics coated, covered or laminated etc. with plastics (HTS 5903.90.10)	2.7%	\$0.7 m	4%



Export home décor and craft items duty-free under GSP

- Wood statues, bowls, boxes, furniture & tableware (3.2-10.9% duty)
- Ceramic bowls and ornamental articles (6-9.8% duty)
- Woven baskets and bags (6.6% duty)
- Drawn & blown glass (6.4% duty)
- Carpets and rugs (6% duty)
- Brass, beaded, silver & other jewelry (5-11% duty)
- String & wind musical instruments (2.9-8.7% duty)
- Wall-hangings & pillow/cushion covers (3.8% duty)

GSP Eligible Textiles and Apparel

Silk fabrics and apparel including dresses, women's suits, scarves,

Hand-loomed cotton fabrics

Many types of gloves and mittens

National flags



Hand-loomed and hand-hooked carpets

GSP Success Story

HTS 0910.91.00: Mixtures of spices



GSP Success Story

HTS: 1702.30.40 Certain glucose and glucose syrup with no fructose or, in the dry state, less than 20 percent of fructose



Identifying & Developing Potential U.S. Buyers

- Depends on size, sector, experience
- Are you export-ready?
- Understanding the US market
- What kind of relationship: agent, distributor, partner, joint venture
- Best leads: your own network!
- Trade shows

Petition Process to Add New Products

- Product must not be excluded by statute (e.g., apparel)
 - Submit petition during Annual Review
 - Provide the information required by the regulations

For Further Information

GSP General Information:

 http://www.ustr.gov/trade-topics/tradedevelopment/preferenceprograms/generalized-system-preferencegsp

Lists of GSP-eligible Products:

 http://www.ustr.gov/trade-topics/tradedevelopment/preferenceprograms/generalized-system-preferencesgsp/gsp-program-i-0

For Further Information

U.S. Tariff Schedule:

- http://www.usitc.gov/tata/hts
- See esp. General Note 4.

U.S. Tariff Databases:

http://www.usitc.gov/tariff_affairs/tariff_databases.htm

U.S. Department of Homeland Security: Customs and Border Protection (CBP):

- http://www.cbp.gov
- http://rulings.cbp.gov

For Further Information

U.S Consumer Product Safety Commission:

• http://www.cpsc.gov/businfo/faq.html

U.S. Food and Drug Administration:

http://www.fda.gov/ForIndustry/FDABasicsforIndustry/default.htm

U.S. Embassy/Consulate Contact:

PakistanGSP@state.gov

